# "Haidner Happenings"

**Daily Newsletter** 

Mrs. Haidner's Contact Information:

Email: khaidner@scdsb.on.ca
Remind Code @297f6k4

Class Blog: kjhaidner.edublogs.org

Friday May 8, 2020.





Happy Friday Grade 2's.

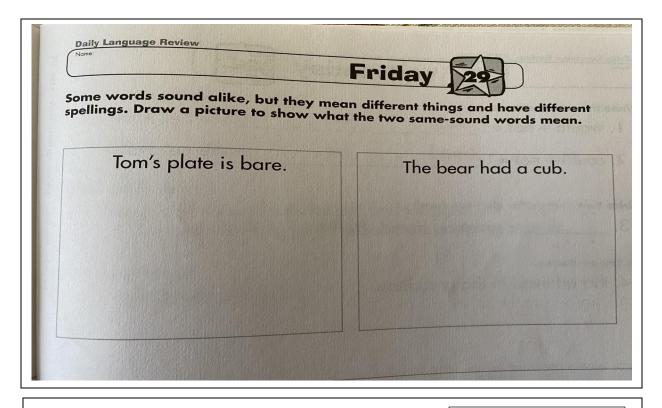
Last night, Pete and I went for a walk around the farm. I thought I should check on our robin eggs as I had not done that earlier in the day, and look what happened. The robin babies hatched! I didn't have long to look at them because I didn't want the mother robin to get upset, so I quickly took a picture so you could see them and then I quickly left. Wow... I love nature!

I would like to wish all your moms a very Happy Mother's Day this weekend. Your mom is a very special person, so make sure she feels loved on Sunday...and on every other day too.

Have a wonderful weekend.

Mrs. Haidner

#### Daily Language Review: Answer and find all the mistakes!



#### Daily Website Review:

Don't forget to look at Mrs. Haidner's Blog (kjhaidner.edublogs.org)

# Epic - Digital Stories



https://www.getepic.com/?affiliate\_id=1772040&utm\_source=sas&utm\_medium=affiliate&utm\_content=830840

# Joke of the Day.

Q: What did the mommy cat say when her kittens brought her warm milk on Mother's Day?

A: It's purrrrrfect.



## Reading:

Remember that each day your goal is to read for a minimum of 15 minutes a day. Record your reading on your reading log or on a piece of paper.



#### **Spelling Quiz**

Group A	Group B	Group C
1. den	1. send	1. put
2. hen	2. pick	2. push
3. men	3. end	3. pull
4. pen	4. bath	4. could
5. ten	5. fast	5. would
6. then	6. last	6. found
7. when	7. both	7. round
8. wren	8. must	8. around
	9. just	9. something
	10. black	10. brown

When you are finished your spelling quiz, please remember to send me your quiz results. Good luck friends!

1	
2.	
3.	
4.	
5.	
6.	
7.	
8.	
9.	
10.	

#### Math, Math, Math!


Today is the last day of fractions.


### Comparing Fractions \*3 (Standard Notation)

Name

Shade in each shape to represent the fraction below it. Then circle the fraction that is larger. If they are equal, circle both.

1.



















65 2004 Minimum Presented (The Treating Nation)



# Mother's day Card Activity

I hope you have a chance to make your mom a Mother's Day card today. I have provided you with an idea if you want to use it. The pattern for this card is below and I have also given you the pattern for your grandma or aunt. Have fun!



Print the centre down over the petal edges.




Lift each petal to read the words.





Glue the "Happy Mother's Day" message inside the card.













# Have a fantastic Friday and a wonderful weekend everyone!

Happy Mother's Day

From: Mrs. Haidner